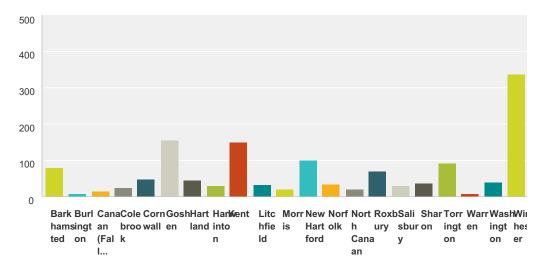
Q1 Which NHCOG region town do you currently live in?

Answered: 1,379 Skipped: 3

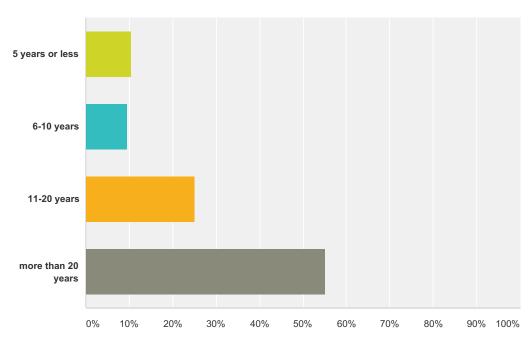


Answer Choices	Responses	
Barkhamsted	5.80%	80
Burlington	0.58%	8
Canaan (Falls Village)	1.02%	14
Colebrook	1.74%	24
Cornwall	3.41%	47
Goshen	11.31%	156
Hartland	3.26%	45
Harwinton	2.25%	31
Kent	10.95%	151
Litchfield	2.32%	32
Morris	1.45%	20
New Hartford	7.32%	101
Norfolk	2.61%	36
North Canaan	1.52%	21
Roxbury	5.08%	70
Salisbury	2.10%	29
Sharon	2.76%	38
Torrington	6.67%	92
Warren	0.51%	7
Washington	2.90%	40

Winchester	24.44%	337
Total		1,379

Q2 How long have you lived in the 21-town NHCOG region?

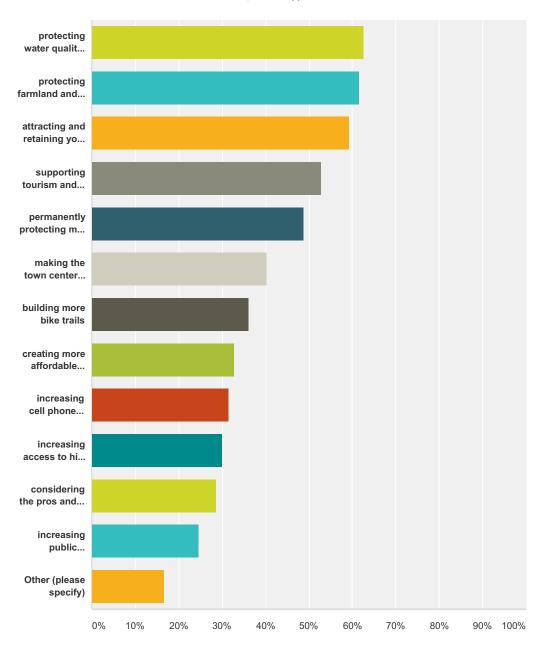




Answer Choices	Responses	
5 years or less	10.41%	143
6-10 years	9.53%	131
11-20 years	25.04%	344
more than 20 years	55.02%	756
Total		1,374

Q3 Over the next 10 years, I would like to see my town and the 21-town region invest in the following: (Check all that apply)

Answered: 1,378 Skipped: 4



swer Choices		Responses		
protecting water quality and dealing with invasive species in our lakes, streams, and rivers	62.70%	864		
protecting farmland and supporting farm businesses	61.68%	850		
attracting and retaining young adults and young families	59.29%	817		
supporting tourism and local small business marketing efforts	52.76%	727		
permanently protecting more land from development	48.77%	672		

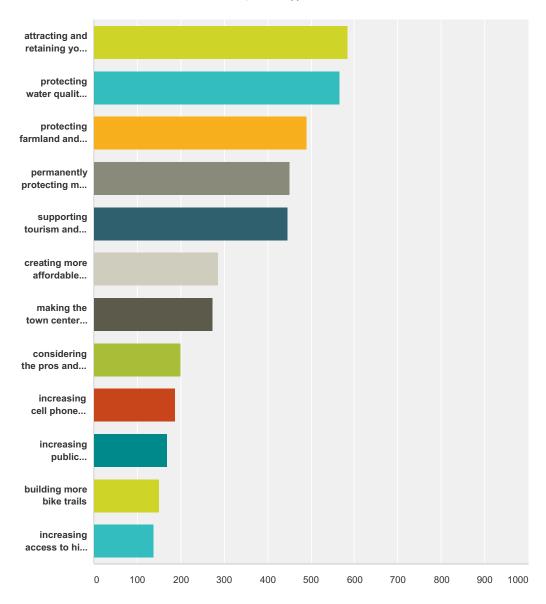
Regional Plan of Conservation and Development 2017-2027Resident Input Survey

SurveyMonkey

otal Respondents: 1,378		
Other (please specify)	16.62%	229
increasing public transportation	24.67%	340
considering the pros and cons of consolidating our local elementary school with a neighboring town(s)	28.59%	394
increasing access to high speed internet	29.97%	413
increasing cell phone coverage areas	31.49%	434
creating more affordable housing options	32.80%	452
building more bike trails	36.14%	498
making the town center areas more pedestrian friendly	40.20%	554
	_	

Q4 Of the list above, which three (3) do you think should be the region's highest priority goals? (please only check up to 3 choices)

Answered: 1,370 Skipped: 12



nswer Choices	Responses	
attracting and retaining young adults and young families	42.63%	584
protecting water quality and dealing with invasive species in our lakes, streams, and rivers	41.31%	566
protecting farmland and supporting farm businesses	35.84%	491
permanently protecting more land from development	32.85%	450
supporting tourism and local small business marketing efforts	32.55%	446
creating more affordable housing options	20.95%	287

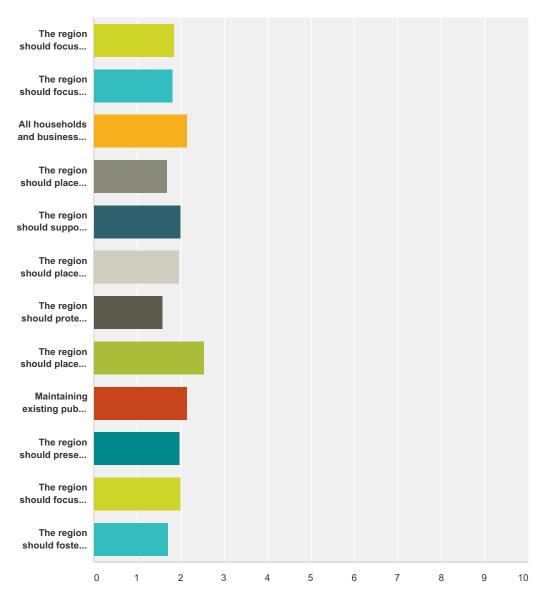
Regional Plan of Conservation and Development 2017-2027Resident Input Survey

SurveyMonkey

making the town center areas more pedestrian friendly	20.00%	274
considering the pros and cons of consolidating our local elementary school with a neighboring town(s)	14.60%	200
increasing cell phone coverage areas	13.72%	188
increasing public transportation	12.34%	169
building more bike trails	10.95%	150
increasing access to high speed internet	10.00%	137
otal Respondents: 1,370		

Q5 Do you agree with the following regional goal statements?

Answered: 1,381 Skipped: 1



	Strongly agree	Agree	Neutral	Disagree	Strongly Disagree	Total	Weighted Average
The region should focus on supporting revitalization and redevelopment of the region's existing town center areas and not on new development in currently undeveloped areas outside of town centers.	45.66% 626	33.41% 458	13.57% 186	5.40% 74	1.97% 27	1,371	1.85
The region should focus on cleaning up and redeveloping brownfield sites (former commercial or industrial sites with environmental contamination).	44.10% 602	35.90% 490	15.60% 213	3.00% 41	1.39% 19	1,365	1.82
All households and businesses in the region should have access to fiber optic broadband communications infrastructure.	28.74% 392	35.12% 479	30.65% 418	3.52% 48	1.98% 27	1,364	2.15
The region should place a priority on small business development with a focus on existing business retention and expansion.	47.26% 646	38.84% 531	10.75% 147	2.71% 37	0.44% 6	1,367	1.70

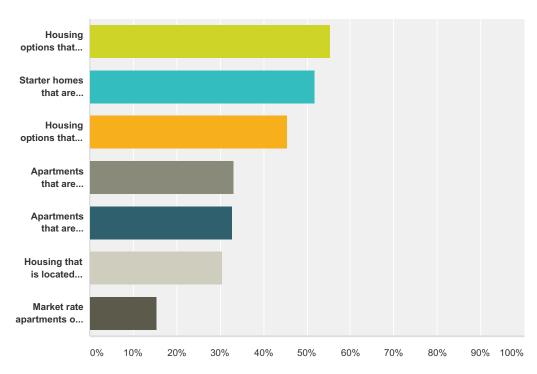
Regional Plan of Conservation and Development 2017-2027Resident Input Survey

SurveyMonkey

The region should support initiatives designed to improve both the quality	29.49%	45.74%	21.47%	2.13%	1.18%		
and quantity of the region's workforce to meet employer needs.	401	622	292	29	16	1,360	2.00
The region should place a priority on programs and services to attract and	39.43%	33.36%	20.41%	4.83%	1.98%		
etain a diverse population with a particular focus on young adults and young amilies.	539	456	279	66	27	1,367	1.97
he region should protect farmland, support farmers, connect farms to local	55.38%	33.43%	8.71%	1.98%	0.51%		
narkets, cultivate agri-tourism, and ensure access to locally-grown food.	757	457	119	27	7	1,367	1.5
he region should place a priority on expanding housing options for all its	20.35%	29.20%	31.71%	12.91%	5.83%		
esidents.	276	396	430	175	79	1,356	2.5
flaintaining existing public water and sewer infrastructure is important and	24.67%	44.48%	24.96%	4.20%	1.69%		
xpansion should be limited to defined future service areas.	335	604	339	57	23	1,358	2.1
The region should preserve and develop its tourism and hospitality industries	34.68%	40.04%	19.69%	3.75%	1.84%		
y supporting and promoting its historic, cultural, arts, and recreational ssets.	472	545	268	51	25	1,361	1.9
The region should focus on reducing energy consumption and promoting	35.22%	38.37%	19.52%	4.11%	2.79%		
green energy.	480	523	266	56	38	1,363	2.0
The region should foster collaboration and coordination between and among	46.26%	39.28%	12.26%	1.76%	0.44%		
ts town leaders, town boards and commissions, non-profit and community based organizations in order to meet regional goals.	630	535	167	24	6	1,362	1.7

Q6 What types of housing do you think your town needs more of? (Check all that apply)

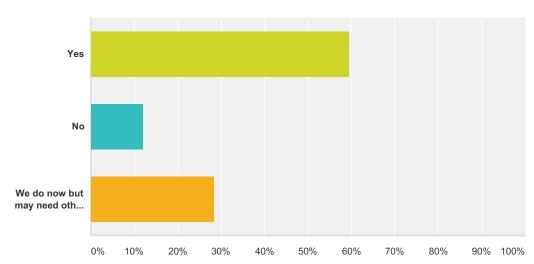
Answered: 1,184 Skipped: 198



Response
55.41% ownsize" 65
51.86% blds earning under \$89,300 for a family of 4.
45.52% nain in their homes including affordable rehabilitation and accessibility modifications like ramps and
s earning under \$65,000/yr for a family of 4.
32.85% erson earning under \$46,000/yr.
se to shops and restaurants. 30.57% 30.57%
15.46% 18
be to shops and restaurants.

Q7 Do you and your family members have the housing options you need in your town?

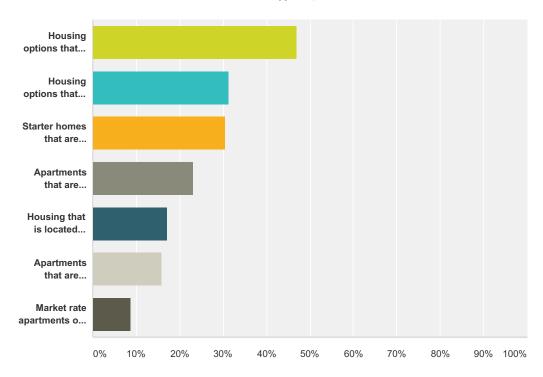




Answer Choices	Responses
Yes	59.56% 81
No	12.09% 16
We do now but may need other housing options in the future	28.35% 38
Total	1,36

Q8 If no, which housing options are needed for you and your family? (Check all that apply)

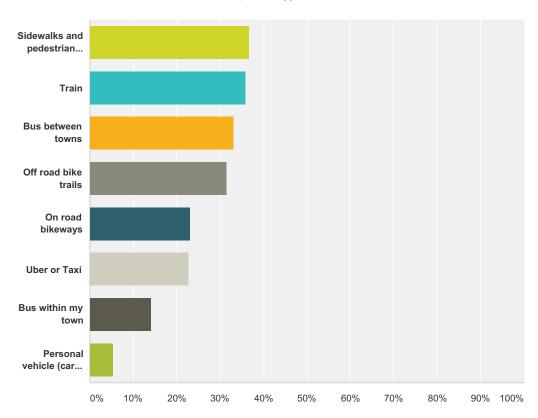
Answered: 345 Skipped: 1,037



ver Choices	Respons
Housing options that allow older adults to "downsize"	46.96%
Housing options that allow older adults to remain in their homes including affordable rehabilitation and accessibility modifications like ramps and accessible bathrooms.	31.30%
Starter homes that are affordable to households earning under \$89,300 for a family of 4.	30.43 %
Apartments that are affordable for a single person earning under \$46,000/yr.	23.19%
Housing that is located within walking distance to shops and restaurants.	17.10%
Apartments that are affordable to households earning under \$65,000/yr for a family of 4.	15.94%
Market rate apartments or condominiums.	8.70%

Q9 What types of transportation options would you like to use that you cannot access now or have very limited access to?

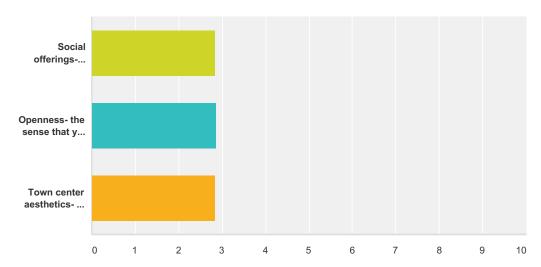
Answered: 1,115 Skipped: 267



nswer Choices	Responses	
Sidewalks and pedestrian trails within my town	36.68%	409
Train	35.96%	401
Bus between towns	33.27%	371
Off road bike trails	31.48%	351
On road bikeways	23.14%	258
Uber or Taxi	22.78%	254
Bus within my town	14.26%	159
Personal vehicle (car or truck)	5.38%	60
otal Respondents: 1,115		

Q10 How would you rate the following aspects of your town?

Answered: 1,376 Skipped: 6



	Great	Fine	Not Good	Terrible	Total	Weighted Average
Social offerings- opportunities for people to meet each other and the feeling that people in the town care about each other	17.15% 235	55.77% 764	21.31% 292	5.77% 79	1,370	2.84
Openness- the sense that your town is welcoming to different types of people including families with young children, minorities, and young adults.	20.45% 279	51.39% 701	23.02% 314	5.13% 70	1,364	2.87
Fown center aesthetics- the attractiveness of your town's village center or "Main Street" area	19.57% 267	49.85% 680	24.49% 334	6.09% 83	1,364	2.83

Q11 What is one of your favorite places in the 21-town region for recreation or relaxation? (Please mention the name of the place and the town it is in.)

Answered: 1,042 Skipped: 340

Q12 What is one of your favorite places in the 21-town region to go to with family and friends when they come visit you? (Please mention the name of a place and the town it is in.)

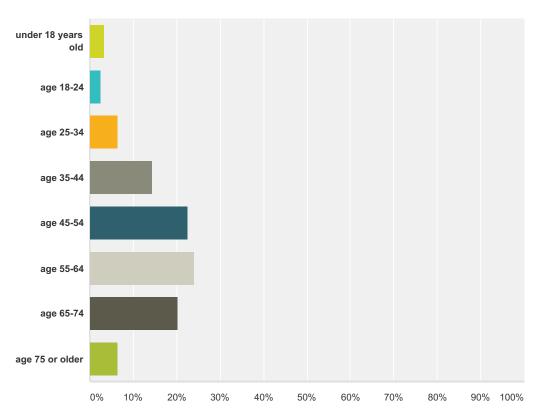
Answered: 982 Skipped: 400

Q13 What local business would your town not be the same without?

Answered: 1,021 Skipped: 361

Q14 How old are you?

Answered: 1,360 Skipped: 22



Answer Choices	Responses	
under 18 years old	3.38%	46
age 18-24	2.50%	34
age 25-34	6.54%	89
age 35-44	14.34%	195
age 45-54	22.50%	306
age 55-64	23.97%	326
age 65-74	20.29%	276
age 75 or older	6.47%	88
Total		1,360